Model: PRO12.3EFI

Portable Generator

KOHLER®





The KOHLER Advantage

• Built to Last Since 1920

For over 90 years, hospitals, airports and military bases around the world have depended on KOHLER generators.

• Premium Warranty

You get our premium 3-year limited warranty backed by a network of more than 10,000 dealers.

Custom Kits

Legs, handles, wheels, lifting kits - whatever you want, any way you want it.

• Free Loaner Program*

If your KOHLER generator ever goes down, just swing by one of our select dealers. We'll provide a free loaner unit for warranty repairs exceeding 24 hours.

Standard Features

First of its Kind

It's the world's first portable generator with a KOHLER Command PRO® EFI engine.

The closed-loop electronic fuel ignition saves you up to \$1 on fuel for every hour in use.**

• Easy Refills

Accu-Fill[™] feature provides safe, easy refilling - and less spilling - with angled fuel inlet.

• Extra Engine Protection

Oil Sentry™ automatically shuts engine down in low-oil conditions.

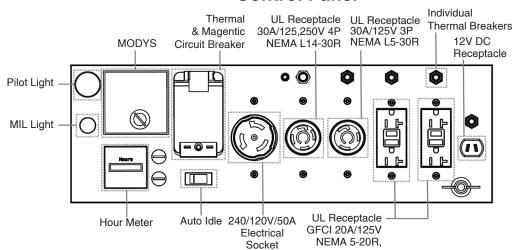
OSHA-Compliant

When properly used, it's equipped to meet OSHA requirements.

GFCI Outlets

Ground-fault circuit interrupter detects unbalanced electrical current and safely shuts down power.

Control Panel



^{*} At participating dealers, based on availability.

^{**} Compared to a comparable KOHLER carbureted engine under comparable loads and duty cycles, based on a fuel price of \$3.50/gallon. Electronic fuel injection is a fuel-saving technology featured in cars and trucks.

Specifications

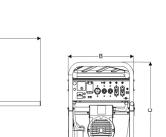
Model Name	PRO12.3EFI	
Model spec	PA-PRO123EFI-3001	
Compliance	3001 (EPA/CARB)	
US Forestry compliance	Yes	
AC rated output (running watts)	10,500	
AC maximum output (motor starting watts)	12,300	
AC voltage	120/240	
AC frequency (Hz)	57.5-63	
Total Harmonic Distortion	≤ 5%	
Rated AC amperage	87.5/43.8	
Max rated amperage	102.5/51.3	
Engine displacement	694cc	
Fuel type	Gasoline	
Engine RPM	3450-3750	
Recommended oil	10w30	
Automatic voltage regulation	No	
Choke location	No Choke (EFI)	
Fuel shut off	In Tank with Filter	
Starting method	Electric (Battery included)	
Battery	12V 26AH	
Low oil shutdown method	Low Pressure	
Neutral	Neutral Bonded to Frame	
Start switch type	MODYS (Remote Ready)	
Switch location	On Control Panel	
Fuel gauge	Yes	
Fuel tank capacity	8.7gal/32.9 liters	
Run time @ 50% (hours)	10	
Warranty - Residential	3 Years	
Warranty - Commercial	3 Years	

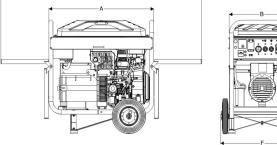
Available Options

- Wireless Remote
- Mobility Kit (Wheels, handles & legs)

Generator Set Dimensions and Weights

		•	
A mm (in.):	894 (35)	Carton Length mm (in.):	909 (36)
B mm (in.):	569 (22)	Carton Width mm (in.):	584 (23)
C mm (in.):	770 (30)	Carton Height mm (in.):	909 (36)
D mm (in.)	140 (5.5)	Shipping Weight lbs (kg):	385 (175)
E mm (in.):	1709 (67)		
F mm (in.):	723 (28)		
Unit Weight lbs	(kg): 306 (139)		





NOTE: Dimensions are provided for reference only and should not be used for planning installation. Contact your local distributor for more detailed information.



© 2014 by Kohler Co. All rights reserved.